Molteni&C

Turner Hannes Wettstein

registered design



Turner, the new seating system designed by the designer Hannes Wettstein, combines comfort with refinement. Balanced volumes, controlled proportions, and a modern yet timeless look, characterise the design. Settees in various sizes, corner pieces, chaises-longue and pouf can be combined together to create different furnishing solutions. Molteni pays particular attention to the choice of leathers used to cover its products. They must have superior properties of softness and resistance to wear.



Turner responds to varying needs in terms of comfort and posture, thanks to an easy mechanism which adjusts the depth of the seating. *Turner* is an excellent solution to the problem of how to combine elements thanks to a design logic based on modularity for traditional sofas, compositions with chaises longues and daybed islands.



Hannes Wettstein Severe and perfect, Switzerland is a wonderful place to escape from. Hannes Wettstein knows this well, living there and travelling elsewhere with his designs. Born in 1958, Wettstein is one of the most interesting designers of his generation, a fact witnessed by the many prizes and competitions he has won, including the 2004 Compasso d'Oro for the Nomis kitchen designed for Dada. His success is in large part due to his curiosity regarding materials and all forms of creativity. From products to communication, from industrial design to architecture. Furniture, watches, lights. Long live the product seems to be his motto. He has worked for the Grand Hyatt hotel chain in Berlin, he designed the Swiss Embassies in Teheran and Washington DC, he has worked in partnership with international design companies: Cassina, UMS Pastoe, Shimano, Baleri Italia, Artemide and the Molteni Group. He started out working freelance, and then became a partner of the Eclat Design Agency. In 1993 he co-founded 9D Design. But it is with his own studio, an interdisciplinary laboratory Zed, that Wettstein really develops his all-round ability as a designer and architect, taking care of company images and creating architectural designs. For Molteni&C. Hannes Wettstein has designed various products, including the chair *Alfa*, made from avant-garde material, a resin-polyester composite reinforced with fibreglass, the chair *Dart*, ergonomic and inviting, the *Joseph* tables, useful and minimal, and beds which have become classics like *Dodicesimanotte Q* and the *Wave* series.

1

Molteni&C

Turner Hannes Wettstein

registered design

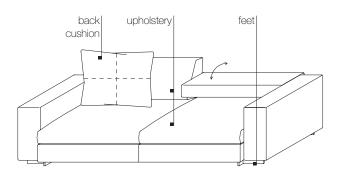
Finishes

Cover (fully removable) fabric

leather

Feet

shiny aluminium lacquered nickel

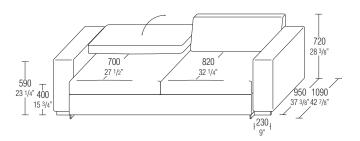


Dimensions

End units, central units, chaise longues and islands

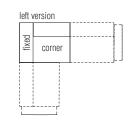
Elements cannot be used individually.

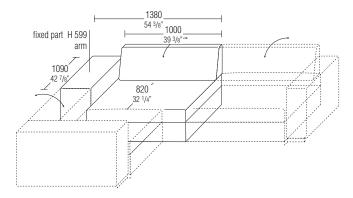
All elements have back with mechanism. The compositions are always closed at the side with an arm.

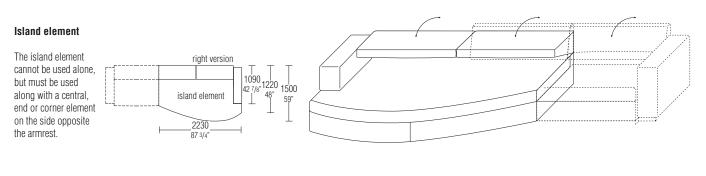


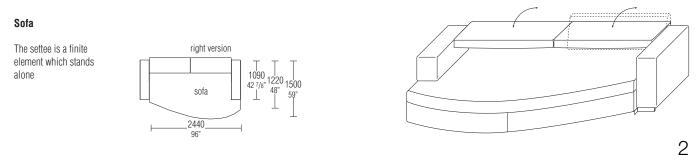
Corner

The corner element **cannot be used alone** but must be placed by a central, terminal or corner element, on the opposite side to the arm The corner element comes with mechanism only on the long side.









Dimensions in millimeters and inches. This information is based on the latest product information available at the time of printing. The right to discontinue and make changes is reserved. www.molteni.it

Molteni&C

registered design



end element

W 1080 D 1090 H 590/720 W 42 1/2" D 42 7/8" H 23 1/4" - 28 3/8"

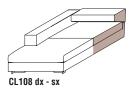






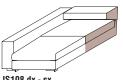


chaise longue W 1080 D 2100 H 590/720 W 42 1/2" D 82 3/4" H 23 1/4" - 28 3/8"



island

W 1080 D 2100 H 590/720 W 42 1/2" D 82 3/4" H 23 1/4" - 28 3/8"



W 1380 D 1090 H 590/720

W 54 3/8" D 42 7/8" H 23 1/4" - 28 3/8"

IS108 dx - sx

AN138 dx - sx

back cushion

W 23 5/8" D 23 5/8"

W 600 H 600

TCS60

corner

IS123 dx -sx

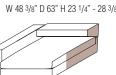
sofa

DI244 dx - sx

W 700 H 600

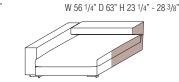
TCS70

W 27 1/2" D 23 5/8"



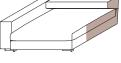
W 2440 D 1500 H 590/720

W 96" D 59" H 23 1/4" - 28 3/8"



IS143 dx - sx





W 800 H 600

TCS80

W 31 1/2" D 23 5/8"



W 1430 D 1600 H 590/720

pouf



PF100

W 1200 D 1000 H 400 W 47 1/4" D 39 3/8" H 15 3/4"

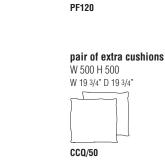
IS223 dx - sx

pouf

W 2230 D 1500 H 590/720

W 87 3/4" D 59" H 23 1/4" - 28 3/8"





3

CL123 dx - sx W 1230 D 1600 H 590/720 W 48 3/8" D 63" H 23 1/4" - 28 3/8"

W 1230 D 1600 H 590/720 W 48 3/8" D 63" H 23 1/4" - 28 3/8"



W 1230 D 1090 H 590/720

T123 dx - sx

W 48 3/8" D 42 7/8" H 23 1/4" - 28 3/8"

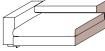
W 1000 D 1090 H 590/720 W 39 3/8" D 42 7/8" H 23 1/4" - 28 3/8"



W 1200 D 1090 H 590/720 W 47 1/4" D 42 7/8" H 23 1/4" - 28 3/8"

CE120





W 1430 D 1090 H 590/720

W 56 1/4" D 42 7/8" H 23 1/4" - 28 3/8"

