Molteni&C

SLOANE — MDT 2017



Sloane is a modular seating programme that can easily adapt to new furnishing solutions in line with contemporary living. It is a dynamic system in which the component parts offer an original interplay of soft volumes. By arranging seating and pouls, cosy corners can be created in which to chill out at will.

DATASHEET

1-5

REGISTERED DESIGN V.2017

FINISHES

COVERS fabric - leather, completely removable.

BASE FINISH pewter colour

Available in fire-resistant version (TB117 and BS5852) for a 10% surcharge.

Molteni&C TECHNICAL INFORMATION

STRUCTURE INTERIOR Frame made of solid Fir (Picea abies) and chipboard, with elastic straps.

STRUCTURE PADDING High capacity variable density foam polyurethane. Light velvet cover.

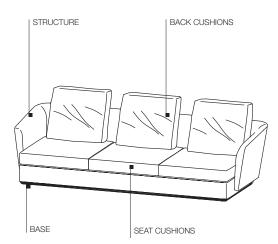
SEAT CUSHION Insert in shaped polyurethane and sterilised feathers. 100% cotton cover.

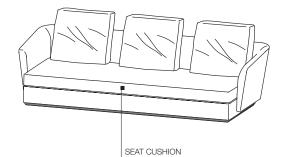
BACK CUSHIONS Polyester fibre, sterilised feathers. 100% cotton cover.

BASE

Anodised aluminium in pewter colour set on plastic floor slides.

REMOVABLE OUTER COVER (See attached card, specifically for the cover).





DATASHEET

REGISTERED DESIGN V.2017

2— 5

DIMENSIONS

sofa

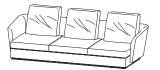
W 1920 D 1040 H 900 W 75 5/8" D 41" H 35 3/8"



Molteni&C

3-5

sofa W 2720 D 1040 H 900 W 107 1/8" D 41" H 35 3/8"



DI272/A

pouf W 1000 D 880 H 400 W 39 3/8" D 34 5/8" H 15 3/4"



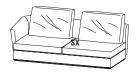
P010/88

end element W 1160 D 1040 H 900 W 45 5/8" D 41" H 35 3/8"



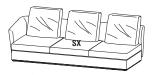
TE116 dx-sx

end element W 2160 D 1040 H 900 W 85" D 41" H 35 3/8"



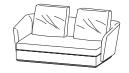
TE216/A dx-sx

end element W 2560 D 1040 H 900 W 100 3/4" D 41" H 35 3/8"

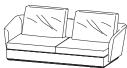


TE256/A dx-sx

W 1920 D 1040 H 900 W 75 5/8" D 41" H 35 3/8" single cushion seating



DI192/B

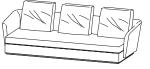


W 2320 D 1040 H 900

W 91 3/8" D 41" H 35 3/8"

D1232/A

W 2720 D 1040 H 900 W 107 1/8" D 41" H 35 3/8" single cushion seating



DI272/B

W 1600 D 880 H 400 W 63" D 34 5/8" H 15 3/4"

P016/88



W 1760 D 1040 H 900

W 69 1/4" D 41" H 35 3/8"

P013/13



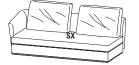
W 1760 D 1040 H 900 W 69 1/4" D 41" H 35 3/8"

single cushion seating

TE176/B dx-sx

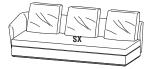
W 2160 D 1040 H 900 W 85" D 41" H 35 3/8" single cushion seating

TE176/A dx-sx



TE216/B dx-sx

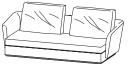
W 2560 D 1040 H 900 W 100 3/4" D 41" H 35 3/8" single cushion seating



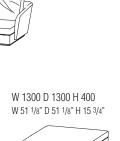
TE256/B dx-sx

W 91 3/8" D 41" H 35 3/8" single cushion seating

DI232/B



W 2320 D 1040 H 900



DATASHEET REGISTERED DESIGN

V.2017

Dimensions in millimeters and inches. The right to discontinue and make changes is reserved. This information is based on the latest product information available at the time of printing.

Molteni&C

DIMENSIONS

central element W 1000 D 1040 H 900 W 39 3/8" D 41" H 35 3/8"



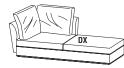
CN100

corner element W 1160 D 1040 H 900 W 45 5/8" D 41" H 35 3/8"



AG116 dx-sx

open corner element W 2160 D 1040 H 900 W 85" D 41" H 35 3/8"



AA216/A dx-sx

chaise longue W 960 D 1460 H 900 W 37 ³/4" D 57 ¹/2" H 35 ³/8"



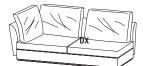
CH96 dx-sx

W 1600 D 1040 H 900 W 63" D 41" H 35 3/8"



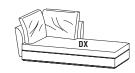
CN160/A

W 2160 D 1040 H 900 W 85" D 41" H 35 3/8"



AG216/A dx-sx

W 2160 D 1040 H 900 W 85" D 41" H 35 3/8" single cushion seating



AA216/B dx-sx

W 1460 D 1460 H 900 W 57 1/2" D 57 1/2" H 35 3/8"



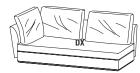
CH146 dx-sx

W 1600 D 1040 H 900 W 63" D 41" H 35 3/8" single cushion seating



CN160/B

W 2160 D 1040 H 900 W 85" D 41" H 35 3/8" single cushion seating



AG216/B dx-sx

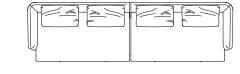
DATASHEET

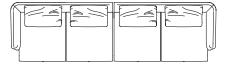
REGISTERED DESIGN V.2017

EXAMPLES OF COMPOSITIONS

Example of single seat cushions

Example of divided seat cushions

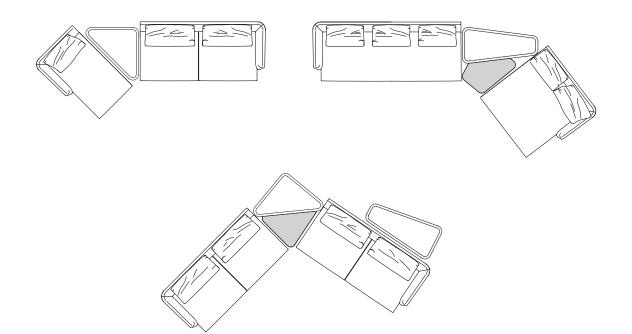




Molteni & C

5-

Examples of compositions with Belsize small tables or Mayfair support bases



DATASHEET

REGISTERED DESIGN V.2017