MASTER DRESSING — VINCENT VAN DUYSEN 2017

1—



Following the success of Gliss Master, Vincent Van Duysen has designed Master Dressing, a walk-in wardrobe system that completes the wide range of nightime systems offered by Molteni&C. Master Dressing perfectly complements the Gliss Master wardrobes thanks to the use of coordinated internal fittings and aesthetic finishes, thereby providing functional and impactful walk-in closets.

FEATURES

Walk-in closet system that makes it possible to design customized compositions with linear and corner solutions. A system of wall-mounted racks provides support for suspended fittings (shelves, clothes rails, drawer units and other accessories) that can be positioned at regular intervals of 32 mm. Master Dressing always uses wall-mounted panels available in different finishes.

DATASHEET

REGISTERED DESIGN

FINISHES

Finishes	pewter colour / bronze	melamine	matt lacquer colours	woods	fine grain	coloured glass/ etched coloured glass	mirror	Eco Skin pewter colour or bronze profile	transparent glass	fine grain pewter colour or bronze profile	grey saffiano melamine
back panel						Ĭ					
lateral finishing profile											
base with pewter colour/bronze edge											
filler strip											
shelf bracket											
wood shelf th 40											
shelf th 30											
clothes rails											
drawer front											
glass drawer front profile											
glass											
drawer unit structure											
drawer interior											
floor-standing drawer unit top											

Molteni & C

2— 16

colours	Melamine	Matt lacquer	Woods	Coloured	Etched coloured	Eco Skin
colours	wetamine YM larix dark YA silver cembran WW white	Matt lacquer BC chalk white PE pearl DN dune PL platinum NE black AT anthracite SE mustard SI silica DO dolomite grey AL clay MK moka CM caramel CZ light blue grey SA sand RU ruby RE rust	woods EU eucalyptus RG grey oak RF graphite oak	Gloured glass BC chalk white PE pearl DN dune PL platinum NE black AT anthracite SE mustard SI silica DO dolomite grey AL clay MK moka CM caramel CZ light blue grey SA sand BU ruby	glass BC chalk white PE pearl DN dune PL platinum NE black AT anthracite SE mustard SI silica DO dolomite grey AL clay MK moka CM caramel CZ light blue grey SA sand RU ruby	grey mink hemp ivory dark brown
		PX pewter colour RX copper TO dove grey		RE rust PX pewter colour RX copper TO dove grey	RE rust PX pewter colour RX copper TO dove grey	

DATASHEET

REGISTERED DESIGN

MASTER DRESSING-

VINCENT VAN DUYSEN 2017

TECHNICAL INFORMATION

WALL PROFILE

Extruded anodised aluminium.

BACK PANEL, DRAWER UNIT AND TRAY FRONTS, DRAWER SIDES AND BOTTOM

(MELAMINE FACED)

Wooden particleboard panel faced with melamine.

BACK PANEL, DRAWER UNIT STRUCTURE, DRAWER AND TRAY FRONTS (LACQUER)

Wooden particleboard panel faced with melamine, painted in the colours of the "Molteni Range".

BACK PANEL (GLASS VERSIONS)

Wooden particleboard panel faced with melamine, with applied mirror or tempered glass (th. 5 mm), transparent or etched, painted in the colours of the "Molteni Range".

Molteni & C

FINE GRAIN BACK PANEL

Chipboard coated with cylinder etched coextruded sheet of ABS-PMMA, painted in specific Molteni finish.

MELAMINE FACED SHELF/BASE

Wooden particleboard panel faced with melamine. Base with adjustable feet and perimeter profile in extruded aluminium.

3— 16 LACQUERED SHELF/BASE

Wooden particleboard panel faced with melamine, painted in the colours of the "Molteni Range". Base with adjustable feet and perimeter profile in extruded aluminium.

WOOD SHELF/BASE

Wooden particleboard panel faced with wood veneer in Oak (Quercus) or Eucalyptus (Eucalyptus globulus). Base with adjustable feet and perimeter profile in extruded aluminium.

INNER SHELVES IN ECO SKIN

Chipboard panel covered with melamine facing, front profile in painted extruded aluminium and upper covering in eco-leather.

GLASS FRONT PANEL AND GLASS SHELVES

In painted or extruded aluminium. 4-mm-thick tempered glass.

FINE GRAIN FRONT

Chipboard panel covered with cylinder etched coextruded sheet of ABS-PMMA, painted in specific Molteni finish. Perimeter profile in painted extruded aluminium.

CLOTHES ROD / SIDE CLOSING PROFILE / TROUSERS HANGER BAR

In painted or extruded aluminium.

FIXING BRACKET / TIE RACK

Painted laser cut metal sheet.

ECOSKIN COVER

Folded metal sheet covered in eco-leather.

VANITY MIRROR

Painted extruded aluminium with etched silver coloured glass th. mm 4 with protective safety film.

LIGHTING AND ELECTRICAL COMPONENTS

All components are compliant with regulations and certified as shown on the individual parts.

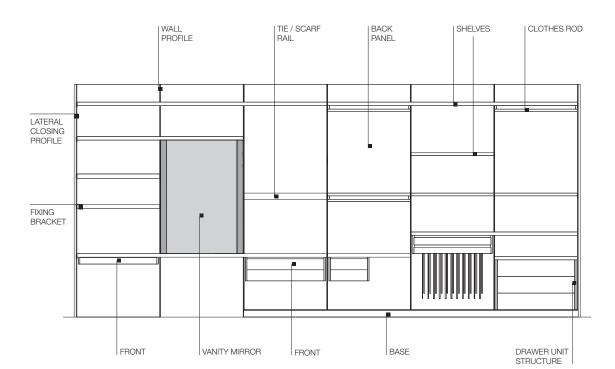
DATASHEET

REGISTERED DESIGN

IX.2018

Dimensions in millimeters and inches. The right to discontinue and make changes is reserved. This information is based on the latest product information available at the time of printing.

TECHNICAL INFORMATION



Molteni & C



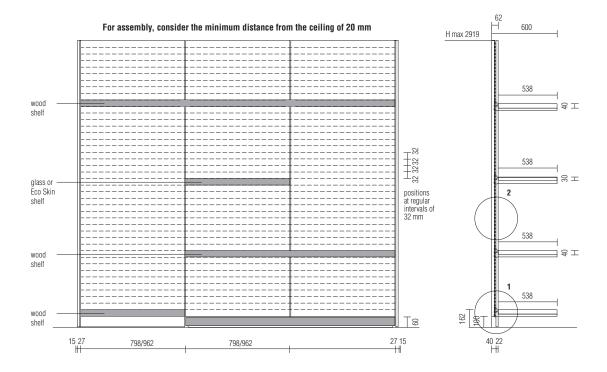
DATASHEET

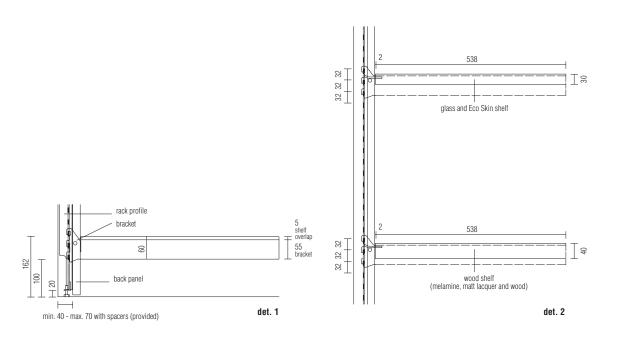
REGISTERED DESIGN

MODULARITY

Molteni & C

5— 16





DATASHEET

REGISTERED DESIGN

MODULARITY

Linear modules

Standard compositions are built in the same heights as Gliss Master (H 2919, 2631, 2439, 2343), and widths are decided based on the 798/962 mm module plus 42 mm at the beginning and end of the composition (if the composition is set between two walls). Modules can be reduced in both height and width.

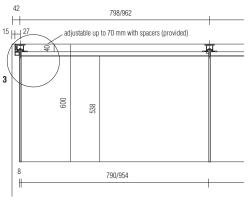
It is possible to reduce the depth of the following components up to a maximum of -160 mm (from 538 mm to 378 mm):

- bases
- wood shelves th 40 glass and Eco Skin shelves th 30
- shelf fixing bracket



Molteni & C





with adjustment of up to 55mm

lateral closing profile

Single module - Melamine shelf th 40 - Lacquered shelf th 40

23

the free space between

power supply unit

det. 3

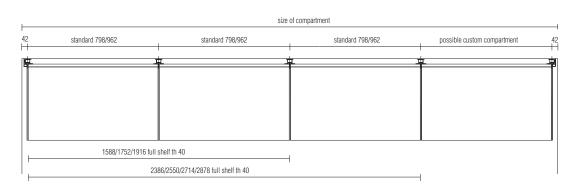
8

the wall and panels allows for the installation of the

- Wood shelf th 40
- Glass shelf th 30 - Eco Skin shelf with profile th 30

Compensation strip max width 270 mm





Shelves (th 40) in the finishes melamine, lacquer and wood are also available in full lengths for 2 or 3 modules.

All shelves can be reduced in width for custom compartments.

DATASHEET

REGISTERED DESIGN

MODULARITY

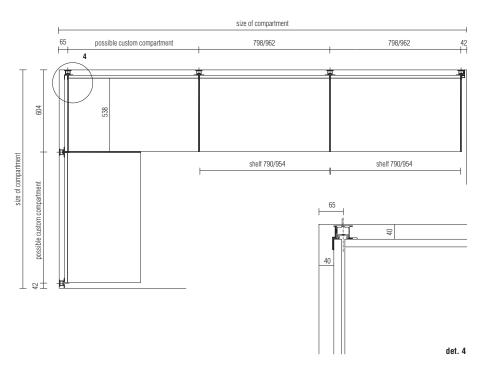
Corner modules

With Master Dressing, it is possible to create L-shaped or C-shaped corner compositions. To design these compositions, in addition to the centre distance of the standard module (798/962 mm) and the starting distance (42 mm), it is necessary to consider the measurements of the corner (65 and 604 mm) as shown in the examples below.

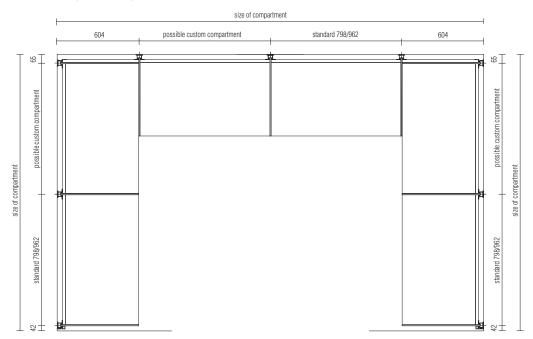
L-shaped corner composition

Molteni & C

7— 16



C-shaped corner composition



DATASHEET

REGISTERED DESIGN

MODULARITY

Example 1

This example shows the different ways of using the fittings and the possibility of mounting structures on the wall.

Example 2A simple illustration of how to determine the number of brackets required for the composition.

Example 1 - fittings

Molteni & C

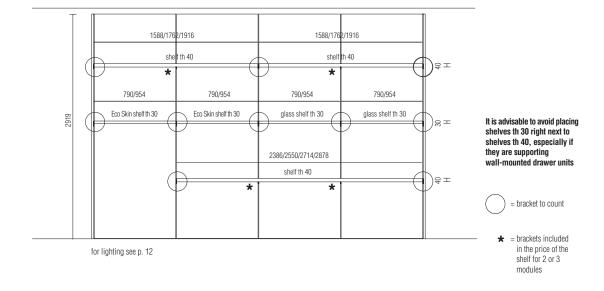
8-16

Shelves th 30 (glass and Eco Skin) are max. 1 module wide (954 mm). Shelves th 40 (wood) are available in a width of max 3 modules (2878 mm).

standard 798/962 standard 962 standard 798/962 custom standard 798/962 standard 798/962 th 30 th 30 th 30 2919 cannot be mounted on glass or mirror backs without base with base

> ■ = the drawer unit set on the floor or on the base does not have fixing brackets and is not aligned with the intervals of the shelves

Example 2 - brackets



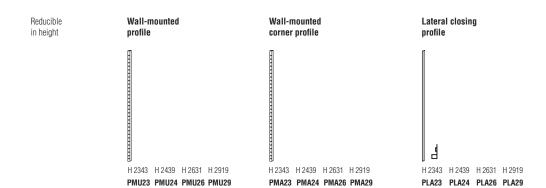
DATASHEET

REGISTERED DESIGN

IX.2018

Dimensions in millimeters and inches. The right to discontinue and make changes is reserved. This information is based on the latest product information available at the time of printing.

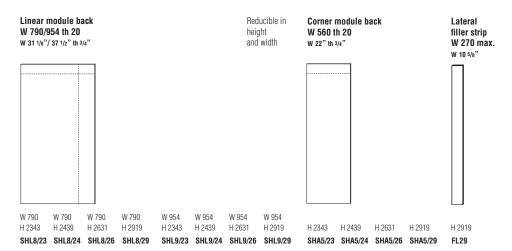
COMPONENTS



9—

Molteni & C

Reducible in height and width



Bracket for fixing shelves H 55 th 8 H 2 1/8" th 3/8"

Supplement for electrical contact on bracket (always on the left of the shelf with LED) see example on p. 6



ESU1

DATASHEET

REGISTERED DESIGN

COMPONENTS

Bases th 60 D 538 th 2 3/8" D 21 1/8"

th 2 3/8" D 21 1/8" pewter colour or bronze profile on perimeter edge

reducible in width

W 1596 - 62 7/8" W 1760 - 69 1/4" W 1924 - 75 3/4" W 2394 - 94 1/4" W 2558 - 100 3/4" W 2722- 107 1/8" W 2886 - 113 5/8"

Molteni & C

W 798 W 962 BA5/08 BA5/09

W 790 - 31 1/8"

W 954 - 37 1/2"

(1 module)

W 798 - 31 3/8" W 962 - 37 7/8"

> W 1596 W 1760 W 1924 BA5/16 BA5/17 BA5/19

W 2394 W 2558 W 2722 W 2886 BA5/23 BA5/25 BA5/27 BA5/28

10-

16

Wood shelves th 40 D 538 th 1 5/8" D 21 1/8"

lateral brackets not included in the price

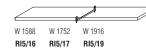
reducible in width

W 1588 - 62 1/2" (798+798) W 1752 - 69" (962+798) W 1916 - 75 3/8" (962+962)

(2 modules) includes a central bracket W 2386 - 93 7/6" (790+790+790) W 2550 - 100 3/6" (790+790+962) W 2714 - 106 7/6" (790+962+962) W 2878 - 113 1/4" (962+962+962)

(3 modules) includes 2 central brackets







Eco Skin and transparent glass shelves th 30 D 538 th 1 1/8" D 21 1/8" lateral brackets not

included in the price

Eco Skin W 790 - 31 1/8" W 954 - 37 1/2" transparent glass W 790 - 31 1/8" W 954 - 37 1/2"

RE5/08 RE5/09

RV5/08 RV5/09

DATASHEET

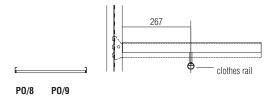
REGISTERED DESIGN

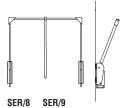
COMPONENTS

Clothes rail W 790 - 31 1/8" W 954 - 37 1/2"

Hanger

Molteni & C





11— 16

Tie or scarf rail only for W 971 - 38 1/4" pewter colour / bronze finish Pull-out coat hanger rail only for wood shelves brown finish

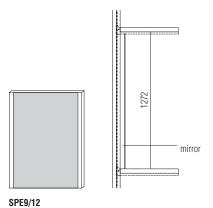


0P5



Vanity mirror
only for compartment W 954 - 37 1/2"
Backlit with dedicated switch.
The electrical system for the mirror is independent of the rest of the closet.
The mirror is fastened to the back panel.

Eco Skin Cover for wood shelves W 790 - 31 1/8" W 954 - 37 1/2"





DATASHEET

REGISTERED DESIGN

Molteni & C

12-

16

COMPONENTS

Drawer units

Wood shelves th 40 and Eco Skin shelves th 30 can receive the wall-mounted drawer unit structures. In this case, it is advisable to not place them side by side because the drawer units would not be aligned.

Floor-standing drawer units or on bases, cannot be aligned with closet shelves.

Structures can receive several drawers or trays in compliance with the modularity indicated with the dots •. Drawers and trays always have HOLD handle.

Wooden drawer finishes

melamine front in structure finish fine grain finish front with pewter colour or bronze profile

drawer inside in grey saffiano melamine

Glass drawer finishes

transparent glass front with pewter colour or bronze frame inside in grey saffiano melamine

Trouser holder finishes

melamine front in the same finish as the structure or fine grain with pewter colour or bronze profile

inner frame in grey saffiano melamine with trouser holder in grey saffiano embossed

Trinket tray finishes

melamine front in the same finish as the structure or fine grain with pewter colour or bronze profile

HOLD handle

inner frame, bottom and grid in grey saffiano melamine

cannot be aligned with shelves

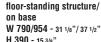




DATASHEET

REGISTERED DESIGN

COMPONENTS



H 390 - 15 3/8"



H 582 - 22 7/8"

W 790/954 - 31 1/8"/ 37 1/2"

W 790/954 - 31 1/8"/ 37 1/2" H 774 - 30 1/2"



finishing top W 790/954 th 40 W 31 1/8"/ 37 1/2" th 1 5/8" Mandatory for each floor-standing or base supported drawer unit



Molteni & C

13-16

suspended structures W 790/954 - 31 1/8"/ 37 1/2"

CST9/04

H 85 - 3 3/8" for use only with 1 trinket tray or 1 trouser holder

CST8/04

W 790/954 - 31 1/8"/ 37 1/2" H 166 - 6 1/2" for use only with 2 trinket trays

W 790/954 - 31 1/8"/ 37 1/2" H 262 - 10 3/8"

W 790/954 - 31 1/8"/ 37 1/2" H 390 - 15 3/8"

W 422 - 16 5/8" H 390 - 15 3/8"

For custom compartments. Can be positioned on right or left always with 2 drawers CLN4/19





or 1 trinket tray

and 1 trouser holder







trinket trays (tie and belt) W 716/880 D 478 H 61

trouser holders trays W 716/880 D 478 H 61 n. **9/12** bars

additional bar

wooden drawer W 416 D 478 H 190

usable space W 370 D 435 H 106



VPC8/05 VPC9/05

VPPN8/05

VPPN9/05

VPPNBA

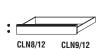
CLN4/19

wooden drawers W 716/880 D 478 H 126

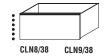
usable space W 670/834 D 435 H 77 W 716/880 D 478 H 190 usable space W 670/834 D 435 H 106 W 716/880 D 478 H 382 usable space W 670/834 D 435 H 298

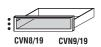
usable space W 670/834 D 435 H 106

glass drawer W 716/880 D 478 H 190









DATASHEET

REGISTERED DESIGN

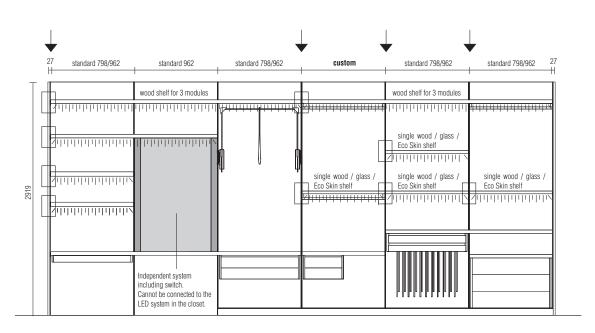
LIGHTING

= electrical bracket	= electrified wire strip	/
Always on the left of the shelf with LED bar.	—	
 Consider supplemental charge	•	

Example of lighting system

Molteni & C

14-16



System comprises: n. 1 connector ECO1

- n. 2 power supply units EAL1
- n. 4 wire strips **ECA3**
- n. 9 bracket supplements **ESU1**
- n. 2 bars **EBI28C** n. 1 bar **EBI19C**
- n. 6 bars **EBI9C**



DATASHEET

REGISTERED DESIGN

LIGHTING

LED Lighting

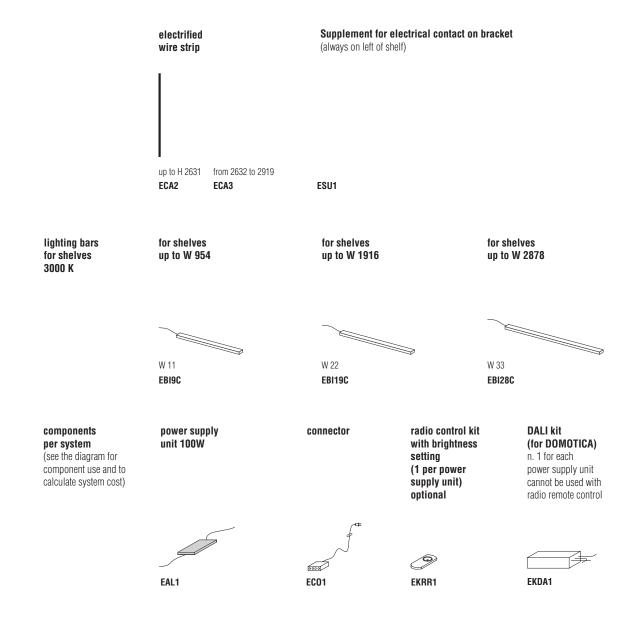
Shelves in wood, Eco Skin and glass can be outfitted with LED lighting. The wiring system is compliant with European safety standards. To allow the closet to be lit simply and quickly, the fixing profiles are wired with an electrified wire strip (see example on p.12) and the brackets are fitted with contacts.

Notes

When placing the order, the client must indicate on the drawing which shelf or shelves are to be fitted with the lighting bars. Bars are always aligned with shelf width.

Molteni & C

15—



System for remote control switch or remote control device

- Wire strips and brackets: consider quantities as shown in the example on the previous page
- Power supply unit: each power supply unit can power max 100W
- Connector: n. 1 per 4 power supply units
- Radio remote control system (optional): with n.1 remote control device, it is possible to command
 n. 2 power supply units. If more are desired, then more remote control devices are required.

DATASHEET

REGISTERED DESIGN

IX.2018

Dimensions in millimeters and inches. The right to discontinue and make changes is reserved. This information is based on the latest product information available at the time of printing.

INTERNAL FITTINGS - ACCESSORIES FOR DRAWERS

Leather trays

Handmade leather trays with Alcantara bottom.
The version for men is brown (cat. P col. D533),
The version for women is powder pink (cat. P col. D524).

Eco Skin bottoms

Made with grey coloured Eco Skin.

leather trays men's drawers

W 206 D 430 H 58 (A) W 206 D 215 H 58 (B)

Molteni & C

16—

16



CFV/MA1

bracelet holder (A)

watch/



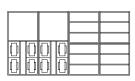
CFV/MA2

jewellery holder with movable dividers (B)



CEV/MB1

complete men's drawer offer



CVM1

leather trays women's drawers

W 206 D 430 H 58 (A) W 206 D 215 H 58 (B)

watch holder

(A)

CEV/WA1



CEV/WA2



jewellery holder with movable dividers (B)

CEV/WB1

ring holder (B)

CEV/WB2

earring holder (B)

CEV/WB3

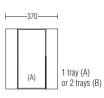
complete women's drawer offer



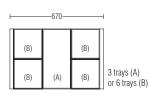


Modularity drawings for inserting trays into drawers

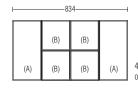
drawer W 416



drawer W 716



drawer W 880



4 trays (A) or 8 trays (B)

Eco Skin bottoms for drawers D 432

W 366

CEQ/F4

W 666 CEQ/F8 W 830 CEQ/F9

DATASHEET

REGISTERED DESIGN

Monemac						SS
FINISHES MOLTENI&C RANGE	MATT LACQUER	GLOSSY LACQUER	COLOURED GLASS	ETCHED COLOURED GLASS	CARTAPAGLIA LACQUERED only Gliss Master	STOPSOL GLASS TRANSPARENT STOPSOL GLASS
CHALK WHITE	•	•	•	•	•	
PEARL	•	•	•	•	•	
SILICA	•	•	•	•	•	
SAND	•	•	•	•	•	
DOVE GREY	•	•	•	•	•	
PLATINUM	•	•	•	•	•	
DUNE	•	•	•	•	•	
CLAY	•	•	•	•	•	
DOLOMITE GREY	•	•	•	•	•	
COPPER	•	•	•	•	•	
RUST	•	•	•	•	•	
RUBY	•	•	•	•	•	
CARAMEL	•	•	•	•	•	
МОКА	•	•	•	•	•	
MUSTARD	•	•	•	•	•	
LIGHT BLUE GREY	•	•	•	•	•	
PEWTER COLOUR	•	•	•	•	•	
ANTHRACITE	•	•	•	•	•	
BLACK	•	•	•	•	•	
STOPSOL						•
LESSLESS RED only matt lacquer	•					

FINISHES MOLTENI&C RANGE

IX.2018

WOODS MARBLES METAL PARTS WHITE CARRARA BLACK CHROME EUCALYPTUS AMERICAN WALNUT RED LAGUNA GRAPHITE OAK EMPERADOR DARK PEWTER COLOUR GREY OAK BLACK MARQUINA COPPER BRONZE BLACK OAK WALNUT SAHARA NOIR DOOR FRAME, TRACK COVERING PROFILES CALACATTA GOLD ASH WOOD IN NATURAL COLOUR **BROWN ALUMINIUM** ASH WOOD STAINED BLACK

The finishes shown are indicative and refer to the entire production range. We recommend that you consult the "Colour Range" samples which shown the complete range of finishes, including those not shown here. Molteni&C reserves the right to modify the range without warning.

FINISHES MOLTENI&C RANGE

MELAMINE STRUCTURE GLISS MASTER MELAMINE FRONT ECO SKIN GLISS MASTER CARTAPAGLIA WHITE WHITE SHANTUNG **IVORY** HEMP GREY SHANTUNG CARTAPAGLIA ANTHRACITE CARTAPAGLIA SILICA MELAMINE STRUCTURE GLISS MASTER, MASTER DRESSING, GLISS WALK-IN GRAFFIATO SILICA DARK BROWN SILVER CEMBRAN GREY GRAFFIATO BRONZE LARIX DARK SILK DOVE GREY MELAMINE STRUCTURE FINE GRAIN GLISS MASTER, MASTER DRESSING SILK SILICA FINE GRAIN WHITE SILK CHALK WHITE